

Universal System-Small Housing





Tweco®, Miller®, LPB and LPW Connection



The system is built with a common gun plug connector, allowing all rear-ends to interchange seamlessly without requiring any special tools

Universal System-Small Housing





Uni to Lincoln® Connection

1-2



- 1. Open Rear End Housing
- 2. Remove Gun Plug Body, and Housing Stopper

3-5



- 3. Assemble Lincoln® Power Pin Assembly and Housing
- 4. Assemble Lincoln® Gas Tube Assembly
- 5. Connect Quick Fit Assembly

6



6. Complete Lincoln® Connection


Universal System-Small Housing





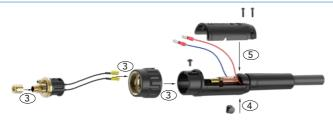
Uni to Euro® Connection

1-2



- 1. Open Rear End Housing
- 2. Remove Gun Plug Body, Housing Stopper and Male Switch Wire Plug

3-5



- 3. Assemble Liner Retaining Nut and Hybrid Gun Plug Body and Gun Plug Nut
- 4. Assemble Housing Stopper
- 5. Assemble Housing

6



6. Complete Euro® Connection

Universal System-Large Housing





Tweco®, Miller®, LPB and LPW Connection



The system is built with a common gun plug connector, allowing all rear-ends to interchange seamlessly without requiring any special tools

Universal System-Large Housing





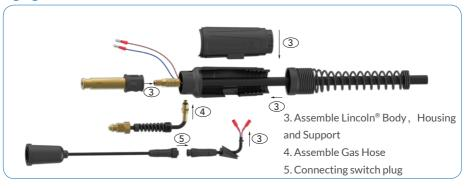
Uni to Lincoln® Connection

1-2



- 1. Remove Support, open Housing
- 2. Disassemble Plug Body, Housing Stopper and Male Switch Wire Plug

3-5



6



6. Complete Lincoln® Connection

Universal System-Large Housing





Uni to Euro® Connection

1-2



- 1. Remove Support, open Housing
- 2. Disassemble Plug Body, Housing Stopper and Male Switch Wire Plug

3-5



- 3. Assemble Nut and Euro® Body
- 4. Assemble Flat cover, Housing and Support

6



6. Complete Euro® Connection

ARC SERIES

Make Work Life Easier

MPA025 / 2024.01



